

Fund Fact Sheet

28 March 2024

Effective Date

1 December 2022

Effective Statement Letter No

S-1067/PM.21/2022 **Launch Date**

20 December 2022

Currency

IDR

NAV/Unit

IDR 1,005.43 **Fund Size**

IDR 147.54 Bio

Minimum Investment

IDR 10,000.00

Unit Offered

5,000,000,000 Unit **Valuation Period**

Daily

Initial Fee

Max 3.00% **Redemption Fee**

Max 1.50%

Switching Fee

Max 1.50%

Management Fee

Max 3.00%

Custodian Fee

Max 0.20%

PNM OPTIMA BULANAN

Fixed Income Fund

About The Fund Manager

PT PNM Investment Management is a subsidiary of PT Permodalan Nasional Madani, a business entity which is also a member of the Ultra Micro Holding which consists of PT Bank Rakyat Indonesia (Persero) Tbk as the parent holding. In managing Mutual Funds, PT PNM Investment Management as the Investment Manager has received several awards. The management of PT PNM Investment Management consists of professionals who are experienced in the Capital Market sector. The Company is backed and fully supported by a group of financial institutions that are state-owned enterprises

Investment Objective

The fund's objective is to achieve optimum long term asset growth through investment in bonds and money market instruments. The fund is actively managed.

Asset Allocation

Fixed Income : 80% - 100% Money Market : 0% - 20%

Cash : 0% - 20%

Portfolio Breakdown

Fixed Income 94.68% Money Market 4.34% 0.98% Cash

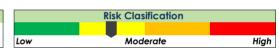
| Top | Asset Holding | | % |
|-----|---------------|----------------------------|-----|
| 1 | Govt Sukuk | PBS032 | 25% |
| 2 | Corp Bond | Obligasi KAI 2019 Seri B | 9% |
| 3 | Corp Bond | SMI Tahap III 2023 Seri B | 8% |
| 4 | Corp Bond | Hino Finance 2022 Seri B | 7% |
| 5 | Corp Bond | Angkasa Pura I 2021 Seri C | 6% |
| 6 | Corp Bond | BRI Tahap I 2016 Seri E | 5% |
| 7 | Corp Bond | SMF-BTN Kelas A | 5% |
| 8 | Corp Bond | PNM Tahap II 2022 Seri B | 4% |
| 9 | Corp Sukuk | Sukuk APA I 2016 Seri C | 4% |
| 10 | Time Deposit | Bank Jabar Banten | 4% |

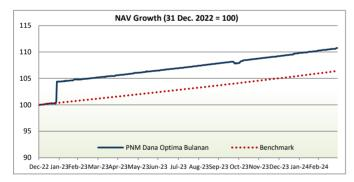
| Fund Performance (%) | Ytd | 1 Mo | 3 Mos | 6 Mos | 1 Yr | 3 Yrs | 5 Yrs | Incpt |
|-----------------------------|-------|-------|-------|-------|-------|-------|-------|--------|
| PNM OPTIMA BULANAN | 1.55% | 0.48% | 1.58% | 2.94% | 5.58% | | | 10.86% |
| ATD1 (Bank BUMN + BCA) + 2% | 1.30% | 0.42% | 1.34% | 2.64% | 5.19% | | | 6.56% |

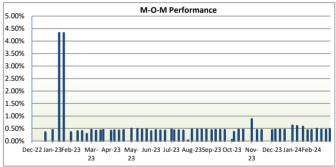
Potential Risk

Market - Liquidity - Macroeconomic - Political **Best Month** Feb-23 4.59%

Worst Month Oct-23 -0.01%







Custodian Bank

Bank Maybank Indonesia **ISIN** Code IDN000495009

Custodian Bank Profile

Bank Maybank Indonesia obtained a license as a Custodian Bank from the Capital Market authority based on the Decree of the Chairman of BAPEPAM Number Kep-67/PM/1991 dated July 20, 1991 as a Custodian Bank in the Capital Market sector.

Information of Mutual Fund Ownership: In accordance with OJK regulations, confirmation letters for mutual fund purchase and redemption transaction are valid legal evidence of mutual fund ownership issued and sent by the Custodian Bank. Investors should be able to directly check the updated mutual fund ownership through https://access.ksei.co.id/











Past performance of the fund is not a guarantee of this future performance and unit price can go down as well as up and you may loose principal investment. This report is produce for information purposes only, and is not intended to create any rights or obligations. Information describe in this report may not be suitable for all Investors and you are advised to seek independent financial advice before making any investment decisions.



PT PNM Investment Management is registered and supervised by the Financial Services Authority (OJK), and every product offering is carried out by officers who have been registered and supervised by the Financial Services Authority (OJK).





Menara PNM Lt.15, Jl. Kuningan Mulia No. 9F Jakarta 12920, Indonesia Call Center: (021) 2511395





