

#### **Fund Fact Sheet**

31 August 2024

# PNM SAHAM UNGGULAN

Eauity Fund

## **Effective Date**

29 January 2016

**Effective Statement Letter No** 

S-35/D.04/2016

Launch Date

12 February 2016

Currency IDR

NAV/Unit

IDR 640.40

**Fund Size** 

IDR 164.01 Bio

Minimum Investment

IDR 100,000,00

**Unit Offered** 2.000.000.000 Unit

Daily

## **Initial Fee**

Max 3.00%

**Redemption Fee** 

Max 1.50%

**Switching Fee** Max 2.00%

**Management Fee** 

Max 3.00%

**Custodian Fee** 

Max 0.20%

# **Valuation Period**

Equity : 80% - 100% Money Market : 0% - 20%

About The Fund Manager

Cash : 0% - 20%

## Portfolio Breakdown

**Asset Allocation** 

Investment Objective

fund is actively managed.

98.44% Fauity Money Market 0.00% Cash 1.56%

Top	Top Asset Holding						
1	BMRI	PT Bank Mandiri	9%				
2	BBRI	PT Bank Rakyat Indonesia	9%				
3	BBCA	PT Bank Central Asia	8%				
4	TLKM	PT Telkom Indonesia	7%				
5	BBNI	PT Bank Negara Indonesia	6%				
6	ASII	PT Astra International	5%				
7	UNTR	PT United Tractors	4%				
8	TOWR	PT Sarana Menara Nusantara	4%				
9	ARTO	PT Bank Jago	3%				
10	AMMN	PT Amman Mineral Internasio	3%				

Fund Performance (%)	Ytd	1 Mo	3 Mos	6 Mos	1 Yr	3 Yrs	5 Yrs	Incpt
PNM SAHAM UNGGULAN	0.35%	5.18%	6.04%	-2.21%	-1.58%	11.75%	-33.34%	-35.96%
LQ45	-2.69%	3.37%	8.38%	-4.59%	-1.85%	9.00%	-5.15%	14.44%

PT PNM Investment Management is a subsidiary of PT Permodalan Nasional Madani, a business entity

which is also a member of the Ultra Micro Holding which consists of PT Bank Rakyat Indonesia (Persero)

Tbk as the parent holding. In managing Mutual Funds, PT PNM Investment Management as the

Investment Manager has received several awards. The management of PT PNM Investment

Management consists of professionals who are experienced in the Capital Market sector. The Company

The fund's objective is to achieve optimum long term asset growth through investment in equities. The

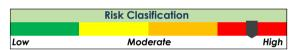
is backed and fully supported by a group of financial institutions that are state-owned enterprises.

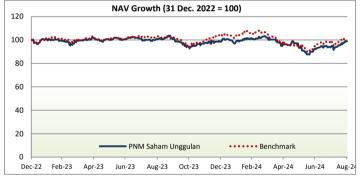
## **Potential Risk**

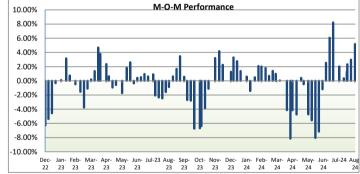
 Liauidity Market Macroeconomic - Political

**Best Month** Jun-20 16.79%

**Worst Month** Mar-20 -34.48%







## **Custodian Bank** Bank DBS Indonesia ISIN Code

IDN000230406

## **Custodian Bank Profile**

Bank DBS Indonesia obtained a license to open a Custodian business and operation from the Capital Market and Financial Institution Supervisory Agency (BAPEPAM & LK) on August 9, 2006 by Decree Number KEP-02/BL/KSTD/2006.

Information of Mutual Fund Ownership: In accordance with OJK regulations, confirmation letters for mutual fund purchase and redemption transaction are valid legal evidence of mutual fund ownership issued and sent by the Custodian Bank. Investors should be able to directly check the updated mutual fund ownership through https://access.ksei.co.id/











Past performance of the fund is not a guarantee of this future performance and unit price can go down as well as up and you may loose principal investment. This report is produce for information purposes only, and is not intended to create any rights or obligations. Information describe in this report may not be suitable for all. Investors and you are advised to seek independent financial advice before making any investment decisions.



PT PNM Investment Management is registered and supervised by the Financial Services Authority (OJK), and every product offering is carried out by officers who have been registered and supervised by the Financial Services Authority (OJK)





Menara PNM Lt.15, Jl. Kuningan Mulia No. 9F Jakarta 12920, Indonesia Call Center: (021) 2511395





