

Fund Fact Sheet

30 September 2024

PNM OPTIMA BULANAN

Fixed Income Fund

Effective Date

1 December 2022

Effective Statement Letter No

S-1067/PM.21/2022

Launch Date

20 December 2022

Currency

IDR

NAV/Unit

IDR 1,004.36

Fund Size

IDR 147.57 Bio

Minimum Investment

IDR 10,000,00

Unit Offered

5,000,000,000 Unit **Valuation Period**

Daily

Initial Fee

Max 3.00%

Redemption Fee

Max 1.50%

Switching Fee

Max 1.50%

Management Fee

Max 3.00%

Custodian Fee

Max 0.20%

- Liauidity Market

About The Fund Manager

PT PNM Investment Management is a subsidiary of PT Permodalan Nasional Madani, a business entity which is also a member of the Ultra Micro Holding which consists of PT Bank Rakyat Indonesia (Persero) Tbk as the parent holding. In managing Mutual Funds, PT PNM Investment Management as the Investment Manager has received several awards. The management of PT PNM Investment Management consists of professionals who are experienced in the Capital Market sector. The Company is backed and fully supported by a group of financial institutions that are state-owned enterprises.

Investment Objective

The fund's objective is to achieve optimum long term asset growth through investment in bonds and money market instruments. The fund is actively managed.

Asset Allocation

Fixed Income : 80% - 100% : 0% - 20% Money Market

: 0% - 20% Cash

Portfolio Breakdown

Fixed Income 96.18% Money Market 2.98% Cash 0.84%

Top	Asset Holding		%
1	Govt Bond	FR0037	31%
2	Corp Bond	Obligasi KAI 2019 Seri B	9%
3	Corp Bond	SMI Tahap III 2023 Seri B	8%
4	Govt Bond	Angkasa Pura 12021 Seri C	6%
5	Corp Bond	Obligasi BRI 12016 Seri E	5%
6	Govt Sukuk	PBSO21	5%
7	Corp Bond	SMF-BTN 08 Kelas A	4%
8	Corp Bond	Bank BJB I 2024 Seri B	4%
9	Corp Sukuk	Angkasa Pura 12016 Seri C	4%
10	Corp Bond	Obligasi KB FMF II 2021 B	3%


Fund Performance (%)	Ytd	1 Mo	3 Mos	6 Mos	1 Yr	3 Yrs	5 Yrs	Incpt
PNM OPTIMA BULANAN	3.97%	0.50%	1.51%	2.42%	5.34%			13.30%
ATD1 (Bank BUMN + BCA) + 2%	4.19%	0.45%	1.40%	2.82%	5.54%			9.60%

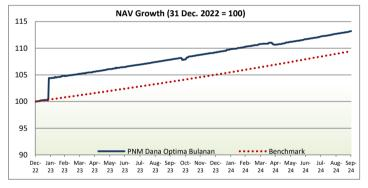
Potential Risk

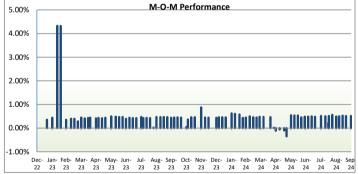
Macroeconomic - Political

Best Month Feb-23 4.59%

Worst Month May-24 -0.12%







Custodian Bank Bank Maybank Indonesia

ISIN Code IDN000495009

Custodian Bank Profile

Bank Maybank Indonesia obtained a license as a Custodian Bank from the Capital Market authority based on the Decree of the Chairman of BAPEPAM Number Kep-67/PM/1991 dated July 20, 1991 as a Custodian Bank in the Capital Market sector.

Information of Mutual Fund Ownership: In accordance with OJK regulations, confirmation letters for mutual fund purchase and redemption transaction are valid legal evidence of mutual fund ownership issued and sent by the Custodian Bank. Investors should be able to directly check the updated mutual fund ownership through https://access.ksei.co.id/









Past performance of the fund is not a guarantee of this future performance and unit price can go down as well as up and you may loose principal investment. This report is produce for information purposes only, and is not intended to create any rights or obligations. Information describe in this report may not be suitable for all. Investors and you are advised to seek independent financial advice before making any investment decisions.



PT PNM Investment Management is registered and supervised by the Financial Services Authority (OJK), and every product offering is carried out by officers who have been registered and supervised by the Financial Services Authority (OJK)

PT PNM Investment Management

Menara PNM Lt.15, Jl. Kuningan Mulia No. 9F Jakarta 12920, Indonesia Call Center: (021) 2511395





