

Fund Fact Sheet

28 March 2024

Effective Date

29 January 2016

Effective Statement Letter No

S-35/D 04/2016 **Launch Date**

12 February 2016

Currency

IDR

NAV/Unit

IDR 661.34

Fund Size

IDR 165.33 Bio

Minimum Investment

IDR 100,000.00

Unit Offered 2,000,000,000 Unit

Valuation Period

Daily

Initial Fee

Max 3.00% **Redemption Fee**

Max 1.50%

Switching Fee

Max 2.00%

Management Fee

Max 3.00%

Custodian Fee

Max 0.20%

Market - Liquidity

PNM SAHAM UNGGULAN

Equity Fund

About The Fund Manager

PT PNM Investment Management is a subsidiary of PT Permodalan Nasional Madani, a business entity which is also a member of the Ultra Micro Holding which consists of PT Bank Rakyat Indonesia (Persero) Tbk as the parent holding. In managing Mutual Funds, PT PNM Investment Management as the Investment Manager has received several awards. The management of PT PNM Investment Management consists of professionals who are experienced in the Capital Market sector. The Company is backed and fully supported by a group of financial institutions that are state-owned enterprises

Investment Objective

The fund's objective is to achieve optimum long term asset growth through investment in equities. The fund is actively managed.

Asset Allocation

: 80% - 100% Eauity

Money Market : 0% - 20% Cash : 0% - 20%

Portfolio Breakdown

98.20% Money Market 0.00% Cash 1.80%

Top	%		
1	BMRI	PT Bank Mandiri	10%
2	BBRI	PT Bank Rakyat Indonesia	10%
3	BBCA	PT Bank Central Asia	10%
4	TLKM	PT Telkom Indonesia	6%
5	BBNI	PT Bank Negara Indonesia	6%
6	ASII	PT Astra International	4%
7	AMRT	PT Sumber Alfaria Trijaya	4%
8	ADRO	PT Adaro Energy Indonesia	4%
9	MEDC	PT Medco Energi Internasional	3%
10	UNTR	PT United Tractors	3%

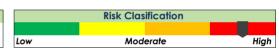
Fund Performance (%)	Ytd	1 Mo	3 Mos	6 Mos	1 Yr	3 Yrs	5 Yrs	Incpt
PNM SAHAM UNGGULAN	3.63%	0.99%	3.01%	0.41%	3.43%	6.69%	-23.55%	-33.87%
LQ45	1.59%	-0.40%	0.91%	3.42%	5.42%	5.02%	-3.24%	19.46%

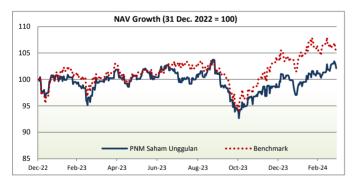
Potential Risk

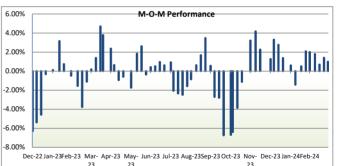
- Macroeconomic - Political

Best Month Jun-20 16.79%

Worst Month Mar-20 -34.48%







Custodian Bank Bank DBS Indonesia

ISIN Code IDN000230406 Custodian Bank Profile

Bank DBS Indonesia obtained a license to open a Custodian business and operation from the Capital Market and Financial Institution Supervisory Agency (BAPEPAM & LK) on August 9, 2006 by Decree Number KEP-02/BL/KSTD/2006.

Information of Mutual Fund Ownership: In accordance with OJK regulations, confirmation letters for mutual fund purchase and redemption transaction are valid legal evidence of mutual fund ownership issued and sent by the Custodian Bank. Investors should be able to directly check the updated mutual fund ownership through https://access.ksei.co.id/









Past performance of the fund is not a guarantee of this future performance and unit price can go down as well as up and you may loose principal investment. This report is produce for information purposes only, and is not intended to create any rights or obligations. Information describe in this report may not be suitable for all Investors and you are advised to seek independent financial advice before making any investment decisions



PT PNM Investment Management is registered and supervised by the Financial Services Authority (OJK), and every product offering is carried out by officers who have been registered and supervised by the Financial Services Authority (OJK).





Menara PNM Lt.15, Jl. Kuningan Mulia No. 9F Jakarta 12920, Indonesia Call Center: (021) 2511395





