

Fund Fact Sheet

28 March 2024

PNM AMANAH SYARIAH KELAS A

Sharia Fixed Income Fund

Effective Date

26 August 2004

Effective Statement Letter No

S-2679/PM/2004 **Launch Date**

1 December 2023

Currency

IDR

NAV/Unit

IDR 2,774.97

Fund Size

IDR 21.72 Bio

Minimum Investment

IDR 50,000.00 **Unit Offered**

10,000,000,000 Unit

Valuation Period

Daily

Initial Fee

Max 1.00% **Redemption Fee**

Max 1.00%

Switching Fee

Max 1.00% **Management Fee**

Max 2.50%

Custodian Fee

Max 0.25%

About The Fund Manager

PT PNM Investment Management is a subsidiary of PT Permodalan Nasional Madani, a business entity which is also a member of the Ultra Micro Holding which consists of PT Bank Rakyat Indonesia (Persero) Tbk as the parent holding. In managing Mutual Funds, PT PNM Investment Management as the Investment Manager has received several awards. The management of PT PNM Investment Management consists of professionals who are experienced in the Capital Market sector. The Company is backed and fully supported by a group of financial institutions that are state-owned enterprises

Investment Objective

The fund's objective is to achieve optimum long term asset growth through investment in bonds and money market instruments which comply with sharia rule and guidance (fatwa). The fund is actively managed and lay emphasis on sharia bonds.

Asset Allocation

: 80% - 100% Fixed Income Money Market : 0% - 20%

Cash : 0% - 20%

Portfolio Breakdown

Fixed Income 95.35% Money Market 0.00% Cash 4.65%

| To | p Asset Holding | % | |
|----|-----------------|-----------|-----|
| 1 | Govt Sukuk | PBS032 | 30% |
| 2 | Govt Sukuk | PBS012 | 17% |
| 3 | Govt Sukuk | SR018T3 | 15% |
| 4 | Govt Sukuk | PBS017 | 11% |
| 5 | Corp Sukuk | Sukuk PNM | 9% |
| 6 | Govt Sukuk | PBS007 | 9% |
| | | | |

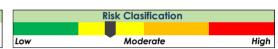
| Fund Performance (%) | Ytd | 1 Mo | 3 Mos | 6 Mos | 1 Yr | 3 Yrs | 5 Yrs | Incpt |
|----------------------------|-------|-------|-------|-------|-------|--------|--------|---------|
| PNM AMANAH SYARIAH KELAS A | 1.09% | 0.32% | 1.11% | 2.21% | 5.49% | 16.13% | 30.32% | 177.50% |
| ATD6 - State-owned Banks | 1.08% | 0.35% | 1.11% | 2.08% | 3.86% | 8.93% | 18.43% | 152.96% |

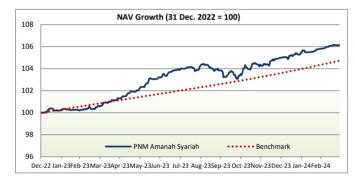
Potential Risk

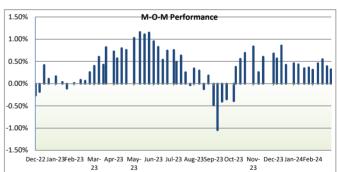
Market - Liquidity - Macroeconomic - Political **Best Month** Jun-20

4.24%

Worst Month Sep-05 -28.47%







Custodian Bank

Bank DBS Indonesia **ISIN** Code

IDN000006301

Custodian Bank Profile

Bank DBS Indonesia obtained a license to open a Custodian business and operation from the Capital Market and Financial Institution Supervisory Agency (BAPEPAM & LK) on August 9, 2006 by Decree Number KEP-02/BL/KSTD/2006.

Information of Mutual Fund Ownership: In accordance with OJK regulations, confirmation letters for mutual fund purchase and redemption transaction are valid legal evidence of mutual fund ownership issued and sent by the Custodian Bank. Investors should be able to directly check the updated mutual fund ownership through https://access.ksei.co.id/











Past performance of the fund is not a guarantee of this future performance and unit price can go down as well as up and you may loose principal investment. This report is produce for information purposes only, and is not intended to create any rights or obligations. Information describe in this report may not be suitable for all Investors and you are advised to seek independent financial advice before making any investment decisions



PT PNM Investment Management is registered and supervised by the Financial Services Authority (OJK), and every product offering is carried out by officers who have been registered and supervised by the Financial Services Authority (OJK).





Menara PNM Lt.15, Jl. Kuningan Mulia No. 9F Jakarta 12920, Indonesia Call Center: (021) 2511395





